# **Single Pole Power Rocker Switches**

## Features/Benefits

**CM Series** 

- Illuminated versions available
- Easy to install snap-in design
- Multiple actuator and termination styles to choose from

## Typical Applications

- Computers and peripherals
- Power supplies
- Industrial equipment
- Small appliances
- RoHS compliant





## **Specifications**

CONTACT RATING:

UL/CSA: 16 AMPS @ 125 VAC, 1/8 HP; 10 AMPS @ 250 VAC, 1/3 HP.

ELECTRICAL LIFE: 10,000 make and break cycles at full load.

INSULATION RESISTANCE:  $10^8 \Omega$  min.

DIELECTRIC STRENGTH: 1,500 VRMS @ sea level. OPERATING TEMPERATURE: -20°C to +80°C

## **Materials**

HOUSING AND ACTUATOR: 6/6 nylon (UL94V-2), black, gloss or matte finish.

ILLUMINATED ACTUATOR: Polycarbonate, gloss or matte finish.

CENTER CONTACTS: Silver plated, copper alloy.

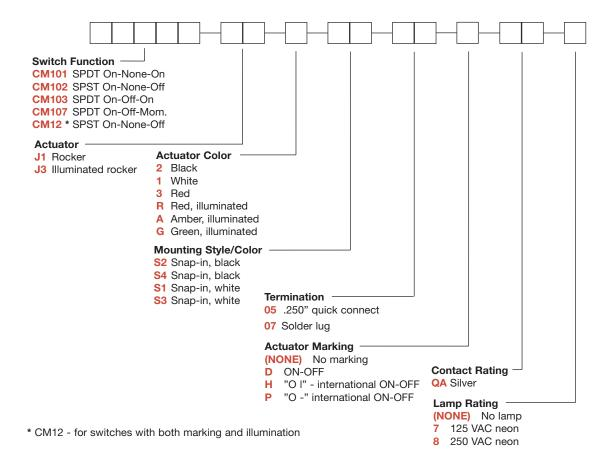
END CONTACTS: Silver plated.

ALL TERMINALS: Silver plated, copper alloy.

NOTE: Specifications and materials listed above are for switches with standard options. For information on specific and custom switches, consult Customer Service Center

## **Build-A-Switch**

To order, simply select desired option from each category and place in the appropriate box. Available options are shown and described on pages G-95 through G-97. For additional options not shown in catalog, consult Customer Service Center.





# **CM Series Single Pole Power Rocker Switches**

### TTT------**SWITCH FUNCTION**

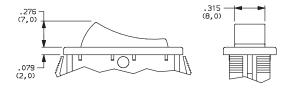
		SWITCH FUNCTION		CONNECTED TERMINALS				
		Pos. 1	Pos. 2	Pos. 3	Pos. 1	Pos. 2	Pos. 3	
				4			4	
NO. POLES	MODEL NO.	C&K r	marking on opposi	ite side	C&K ma	rking on opposite	side	SCHEMATIC
	CM101	ON	NONE	ON			2-1	1 2 3
	CM102	ON	NONE	OFF		N/A	OPEN	OR  For Illuminated Version
SP	CM103	ON	OFF	ON	2-1			version 1 2 3
	CM107	ON	OFF	мом.		OPEN	2-3	1 2 3
	CM12 *	ON	NONE	OFF		N/A	OPEN	1 2 3
* CM12 - for switches with both marking and illumination 1.299 (33,0) (8,0) (14								
Shown in Pos. 1					(3,0)			

### **ACTUATOR** -0-0-00-00-0

G-95

J1 ROCKER

J3 ILLUMINATED ROCKER

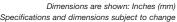


NOTE: J3 actuator available with CM102 & CM12 switch function only.



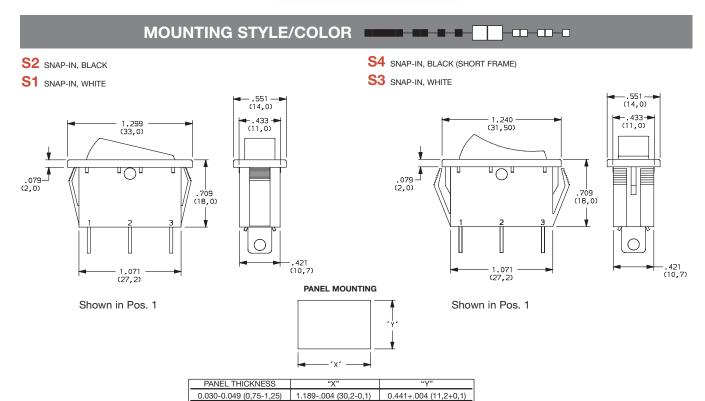
Specifications and dimensions subject to change





## ACTUATOR COLOR ————

OPTION CODE	ACTUATOR COLOR		
2	BLACK		
1	WHITE		
3	RED		
R	RED, ILLUMINATED		
Α	AMBER, ILLUMINATED		
G	GREEN, ILLUMINATED		



### **TERMINATION** \_\_\_\_

0.441+.004 (11,2+0,1)

0.441+.004 (11,2+0,1)

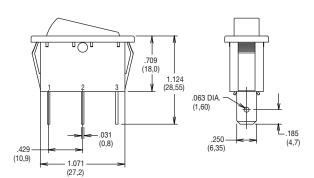
**07** SOLDER LUG

1.189-.004 (30,2-0,1)

1.197-.004 (30,4-0,1)

1.212-.004 (30,8-0,1)

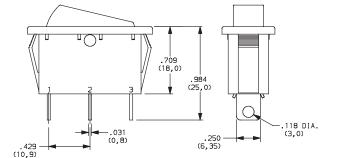
05 .250 QUICK CONNECT



0.030-0.049 (0,75-1,25)

0.049-0.079 (1,25-2,0)

Shown in Pos. 1



NOTE: Available with CM101 & CM102 switch functions only.

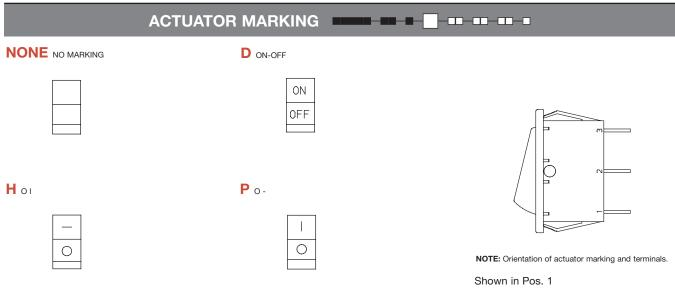


Dimensions are shown: Inches (mm) Specifications and dimensions subject to change



Rocker

# **CM Series** Single Pole Power Rocker Switches



CONTACT MATERIAL	
------------------	--

OPTION CODE	CONTACT AND TERMINAL MATERIAL	RATINGS				
QA	SILVER	POWER	16 AMPS @ 125 VAC; 1/8 HP 10 AMPS @ 250 VAC, 1/3 HP (UL/CSA).			

<sup>\*</sup> Note: See Technical Data section of this catalog for RoHS compliant and compatible definitions and specifications.

## LAMP RATING

(NONE) NO LAMP

**7** 125 VAC 33kΩ NEON

**8** 250 VAC 150kΩ NEON

NOTE: Lamp rating for J3 & J8 actuator option.



Dimensions are shown: Inches (mm) Specifications and dimensions subject to change



